Fracture Mechanics of Concrete Structures **Proceedings FRAMCOS-3** AEDIFICATIO Publishers, D-79104 Freiburg, Germany

# SIZE EFFECTS OF REINFORCED CONCRETE BEAMS IN FLEXURE

B. H. Oh, S. J. Jeon, I. H. Yang,

Department of Civil Engineering, Seoul National University, Seoul, Korea

D. B. Kim,

Department of Civil Engineering, Ansung National University, Kyungki-do, Korea

#### Abstract

The size effect is one of the most important and compelling aspects of fracture mechanics in concrete structures, and is distinguished from stress-based failure theories. In this study, the size effect in flexural behavior of reinforced concrete beams has been studied. The major variables of test are the size(relative depth) of the members as well as the longitudinal reinforcement ratio. According to the results of this study, the size effect of reinforced concrete members in flexural resistance is pronounced as that of shear resistance, and the use of steel ratio  $\rho$  equal to  $0.5\rho_{max}$  exhibits less size effect than that of  $\rho_{min}$ , or  $\rho_{max}$  in flexure, in which  $\rho_{max}$  is the maximum longitudinal tensile reinforcement ratio prescribed in the ACI design code.

The prediction formula for the size effect of reinforced concrete beams in flexure is proposed and shows good correlation with other experimental data.

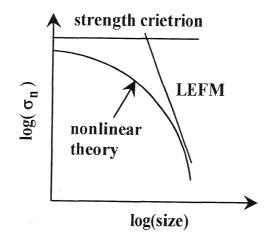
Key words : size effect, flexure, reinforced concrete

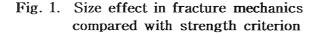
## 1 Introduction

Concrete is a brittle material, and thus its mechanical behavior is critically influenced by crack growth. The study of concrete fracture including size effect may provide the fundamental bases in understanding the behavior of concrete structures.

According to the classical theories which use some type of strength limit or failure criterion in terms of stresses, the nominal stress is constant, and independent of structure size. This may be illustrated by considering the elastic and plastic formulas for the strength of beams in bending, shear, and torsion. It is seen that these formulas are of the same form except some factors. Thus, plotting the  $\log(\sigma_n)$  vs  $\log(d)$ , the failure stated according to the strength or yield criterion is always given by horizontal line, i.e., exhibits no size effect. In contrast with this, fracture governed by LEFM exhibits rather dominant size effect(Fig. 1.).

The fracture mechanics is ignored by designer until now, but it is very important in structural design.





## 2 Test procedure

## 2.1 Major parameters of experiments

Major experimental variables are the effective depth(size) of the beam(d) and longitudinal reinforcement ratio(p).

The test specimens have compressive strength of 280 kg/cm<sup>2</sup>(28 MPa), maximum aggregate size( $d_a$ ) of 25mm, and W/C ratio of 43%, respectively. The specimen is three-point loaded by Material Testing System(MTS).

#### 2.2 Design and fabrication of test specimens

The dimensions and details of test specimens are shown in Tables 1 and 2. The longitudinal reinforcement ratio is varied from zero to  $\rho_{max}$  by zero,  $\rho_{min}(200/f_y)$ , where  $f_y$  in psi),  $0.5\rho_{max}$ ,  $\rho_{max}(0.75\rho_b)$ , where  $\rho_b$  is balanced reinforcement ratio).

Type of Specimen	Length(L) (cm)	Span(S) (cm)	Width(b) (cm)	Effective Depth(d) (cm)	Height(h) (cm)
A	90	80	20	10	13
B	180	160	20	20	25
C	260	240	20	30	35
D	340	320	20	40	45

Table 1. Dimensions of test specimens

Table 2. Details of test specimens

Specimen Index	Longitudinal	Effective	Specimen	Longitudinal	Effective
	Reinforcement	Depth(d)	Index	Reinforcement	Depth(d)
maex	Ratio(p)	(cm)	Index	Ratio(p)	(cm)
R0D10		10	R2D10		10
R0D20		20	R2D20	0.50	20
R0D30	0	30	R2D30	0.5p <sub>max</sub>	30
R0D40		40	R2D40		40
R1D10		10	R3D10		10
R1D20	ρ <sub>min</sub>	20	R3D20	$ ho_{ m max}$	20
R1D30		30	R3D30		30
R1D40		40	R3D40		40

## **3** Test results

To observe the size effect experimentally in flexural behavior of reinforced concrete beam, the logarithmic value of relative moment,

 $\log (M_{max}/M_n)$ , and relative beam depth,  $\log (d/d_a)$ , are plotted for various steel ratios as shown in Fig. 2. The  $M_{max}$  is the measured maximum external moment and  $M_n$  is the nominal moment strength based on the basic concept of ultimate strength design.

Fig. 2 indicates that all the beams exhibit considerable size effect according to relative size(depth) of the beams. Fig. 3 shows that the normally reinforced beam( $\rho=0.5\rho_{max}$ ) exhibits less size effect than other members.

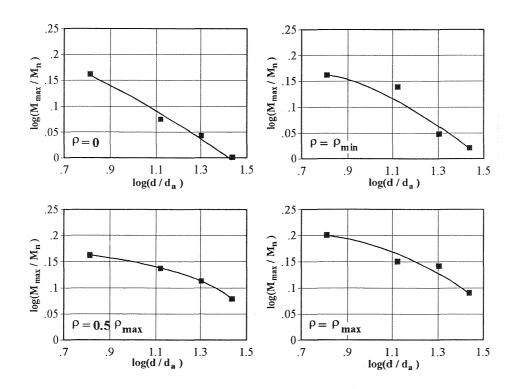


Fig. 2. Test results on the size effect of RC beams in flexure for various steel ratios

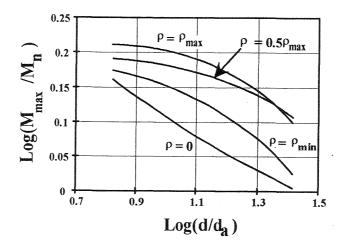


Fig. 3. Comparison of test results in flexure

## 4 Theoretical prediction formula for size effect in flexure

The size effect formula in moment strength of reinforced concrete beams can be written as follows, which has the similar form of Bazant's formula in shear.

$$M_{max} = M_n(\frac{\alpha_0}{\sqrt{1+\frac{d}{\lambda_0 d_a}}})$$
(1)

Here,  $M_{max}$  is ultimate moment strength at failure and  $M_n$  is nominal moment strength of designed section as mentioned above. The coefficients  $a_0$  and  $\lambda_0$  are functions of the longitudinal reinforcement ratio  $\rho$ , and can be assumed as parabolic equations.

$$\alpha_0 = \mathbf{a}_1 + \mathbf{a}_2 \rho + \mathbf{a}_3 \rho^2$$

$$\lambda_0 = \mathbf{b}_1 + \mathbf{b}_2 \rho + \mathbf{b}_3 \rho^2$$
(2)

From the measured values of test members, the values of  $a_0$ and  $\lambda_0$  in each longitudinal reinforcement ratio can be calculated as the points in Fig. 4 and 5. Then, the unknowns in Eqn (2) can be calculated by the regression of  $\rho$ ,  $a_0$  and  $\lambda_0$ . The determined coefficients are also shown in Fig. 4 and 5.

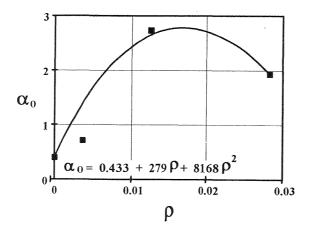


Fig. 4.  $a_0-p$  relation in size effect formula of flexure

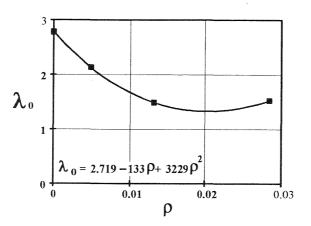


Fig. 5.  $\lambda_0$ -p relation in size effect formula of flexure

To compare the test results of flexural behavior with Dey's study, the normalized moment M, and normalized depth  $\beta$  of Dey's study on fictitious crack model of reinforced concrete should be converted into the nominal moment  $M_n$  and the relative depth  $d/d_a$ , respectively. Then these values are analyzed by regression and compared with test results.

The proposed formula shows good agreement with Dey's study especially in the  $\rho$  equal to  $0.5\rho_{max}(0.375\rho_b)$  as shown in Fig. 6.

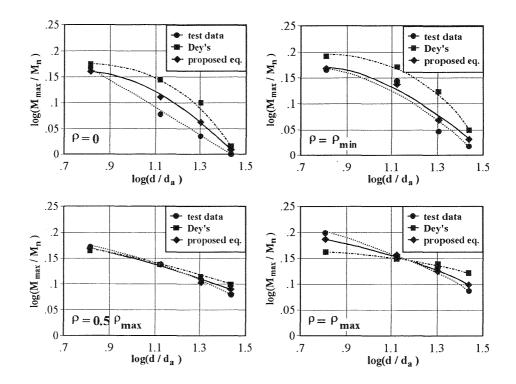


Fig. 6. Comparison of proposed formula with Dey's study

## 5 Conclusion

The flexural behavior of reinforced concrete beams has been studied to explore the size effect in flexure. The major experimental variables are the effective depth of the beam(d) and longitudinal reinforcement ratio( $\rho$ ).

It is generally known that the size effect of flexural behavior of reinforced concrete beams is not pronounced as much as that of shear behavior. However, according to the results of this study, the size effect of reinforced concrete members in flexure is pronounced as that of shear resistance.

The size effect formulas for flexural behavior of reinforced concrete beams are derived based on the test results and compared with other study. The proposed formulas show relatively good agreement with other study. Generally, the size effect is known to decrease with the increase of longitudinal reinforcement ratio, but no apparent trend is observed in this study. Moreover, the size effect is also pronounced for heavily reinforced beams. However, it's proved that the use of steel ratio  $\rho$  equal to  $0.5\rho_{max}(0.375\rho_b)$  exhibits less size effect than that of  $\rho_{min}$ , or  $\rho_{max}(0.75\rho_b)$  in flexure. Thus, the advantage of practical use of steel ratio adjacent to  $0.5\rho_{max}$  is verified in the light of size effect.

### **6** References

- Bazant, Z.P. and Gopalaratnam, V.S. (1992) Fracture mechanics of concrete, The First International Conference on Fracture Mechanics of Concrete Structures (ed. Z.P. Bazant).
- Bazant, Z.P., Kim, J.K. and Pfeiffer, P.A. (1986) Determination of properties from size effect test, Journal of Structural Engineering, ASCE, 112, 2, 289-307.
- Bazant, Z.P. and Oh, B.H. (1983) Crack band theory in fracture of concrete, Materials and Structures, 16, 93, 155-177.
- Broek, D. (1986) Elementary Engineering Fracture Mechanics. Martinus Nijhoff Publishers, The Netherlands.
- Gerstle, W.H., Dey, P.P., Rahulkumar, P. and Xie, M. (1992) Size effect in bending failure of reinforced concrete beams, The First International Conference on Fracture Mechanics of Concrete Structures (ed. Z.P. Bazant).
- Oh, B.H. (1984) Nonlinear fracture analysis of concrete structures, KSCE Journal, 4, 4, 1–11.